# **STRATFORD MINING COMPLEX**

**Monthly Compliance Noise Monitoring June 2019** 

# **Prepared for:**

Stratford Coal Pty Ltd PO Box 168 Gloucester NSW 2422



# PREPARED BY

SLR Consulting Australia Pty Ltd
ABN 29 001 584 612
10 Kings Road
New Lambton NSW 2305 Australia
(PO Box 447 New Lambton NSW 2305 Australia)
T: +61 2 4037 3200
E: newcastleau@slrconsulting.com www.slrconsulting.com

## **BASIS OF REPORT**

This report has been prepared by SLR Consulting Australia Pty Ltd with all reasonable skill, care and diligence, and taking account of the timescale and resources allocated to it by agreement with Stratford Coal Pty Ltd (the Client). Information reported herein is based on the interpretation of data collected, which has been accepted in good faith as being accurate and valid.

SLR Ref No: 630.11771-R19-v1.0.docx

August 2019

This report is for the exclusive use of the Client. No warranties or guarantees are expressed or should be inferred by any third parties. This report may not be relied upon by other parties without written consent from SLR

SLR disclaims any responsibility to the Client and others in respect of any matters outside the agreed scope of the work.

# **DOCUMENT CONTROL**

Reference	Date	Prepared	Checked	Authorised
630.11771-R19-v1.0	2 August 2019	Martin Davenport	Jordan Murray	Martin Davenport



# **CONTENTS**

1	INTRODUCTION	5
2	SMC NOISE CRITERIA	6
2.1	Project Approval Schedule 3 Environmental Performance Conditions	6
2.2	EPL Noise Limits – SMC Operations	8
2.3	Noise Limits at the Nominated Attended Noise Monitoring Locations	8
2.4	Rail Noise Goals	8
2.5	Assessment of Low-frequency Emissions	9
3	OPERATIONAL NOISE MONITORING METHODOLOGY	10
3.1	General Requirements	10
3.2	Operator-attended Noise Monitoring Locations	10
4	RESULTS	13
4.1	Operator-attended Noise Monitoring - SMC Operational Activity	13
4.1.1	Operator-attended Noise Survey Results – 'Atkins'	14
4.1.2	Operator-attended Noise Survey Results - 'Clarke'	15
4.1.3	Operator-attended Noise Survey Results - 'Hall'	17
4.1.4	Operator-attended Noise Survey Results - 'Lowrey'	18
4.1.5	Operator-attended Noise Survey Results - 'Pryce-Jones'	19
4.1.6	Operator-attended Noise Survey Results – 'Van der Drift'	21
4.2	RTNM Verification Noise Monitoring	22
5	PERFORMANCE ASSESSMENT	22
5.1	Operations	22
5.2	Sleep Disturbance	23
6	CONCLUSION	24

# **DOCUMENT REFERENCES**

## **TABLES**

8
9
10
11
14
15



# **CONTENTS**

Table 7	Operator-attended Noise Survey Results - 'Clarke'	16
Table 8	Operator-attended Noise Survey Results - 'Hall'	17
Table 9	Attended Noise Survey Results - 'Lowrey'	18
Table 10	Lowrey Night - NPfl Low Frequency Analysis	
Table 11	Attended Noise Survey Results – 'Pryce Jones'	19
Table 12	Attended Noise Survey Results – 'Van der Drift'	
Table 13	Van der Drift Evening - NPfl Low Frequency Analysis	
Table 14	Attended Noise Survey Results - Real Time Noise Monitoring Locations	
Table 15	Performance Assessment – Operations	
Table 16	Performance Assessment – Sleep Disturbance	
	'	
FIGURES		
Figure 1	Stratford Mining Complex Attended Noise Monitoring Locations	12
IISUICI	Juditora mining complex Attended Moise Monitoring Locations	± ∠

## **APPENDICES**

Appendix A Acoustic Terminology
Appendix B Operator-attended Noise Survey Charts



## 1 Introduction

Stratford Coal Pty Limited (DCPL), a wholly owned subsidiary of Yancoal Australia Limited (Yancoal), has commissioned SLR Consulting Australia Pty Ltd (SLR) to conduct monthly noise monitoring for the Stratford Mining Complex (SMC) operations guided by the requirements of the Stratford Mining Complex (Stratford Extension Project) Noise Management Plan (NMP), Document No. NMP-R03-A, dated 17 June 2019. This report presents the results and findings from the operator-attended noise surveys conducted between Thursday 27 June 2019 and Friday 28 June 2019.

It is understood that the SMC collectively comprises the Stratford Coal Mine (SCM), the Bowens Road North Open Cut (BRNOC) and the associated coal processing and handling facilities. Run-of-mine (ROM) coal from the Duralie Coal Mine (DCM) is transported by rail to the SMC, where it is processed along with ROM coal from the SCM and BRNOC. SMC coal is then loaded and railed on the North Coast Railway to the port of Newcastle.

The objectives of the noise monitoring programme for this operating period were as follows:

- Conduct three rounds of external operator-attended noise measurements at the six nominated locations, representative of receivers in the area surrounding the SMC. The six nominated external operator-attended noise measurement locations are:
  - · Atkins Off Wenhams Cox Road, Stratford
  - Clarke Off Wenhams Cox Road, Stratford
  - Hall Upper Avon Road
  - Lowrey Off Crowthers Road, Stratford
  - Pryce Jones The Bucketts Way, Craven
  - Van der Drift Wood Street. Stratford

Noise monitoring will occur for a day, evening and night period. The day, evening and night periods being those defined in the NSW *Industrial Noise Policy* (EPA 2000).

- The operator will quantify and characterise the maximum (Lamax) and the intrusive (Laeq and Lceq) noise level contributions from SMC operations over a 15 minute measurement period. In addition, the operator will quantify and characterise the overall levels of ambient noise (i.e. Lamax, La1, La10, La50, La90, and Laeq) over the 15 minute measurement interval.
- Assess the noise emissions of SMC and determine compliance with respect to the limits contained in the NMP.

In addition to monthly noise monitoring at the nominated residential receivers, the NMP requires quarterly noise monitoring of rail activity and verification monitoring of the Real Time Noise Monitor (RTNM) network.

The following report uses specialist acoustic terminology. An explanation of common terms is provided in **Appendix A**.



#### SLR Ref No: 630.11771-R19-v1.0.docx August 2019

## 2 SMC Noise Criteria

The figures presented in this Section are extracts from the *Stratford Extension Project* (SSD-4966) Development Consent dated 29 May 2015.

## 2.1 Project Approval Schedule 3 Environmental Performance Conditions

#### **ACQUISITION UPON REQUEST**

 Upon receiving a written request for acquisition from an owner of the land listed in Table 1, the Applicant shall acquire the land in accordance with the procedures in conditions 5-6 of Schedule 4.

Table 1: Land subject to acquisition upon request

Propert	y ID
40/51/Cr1 – L. Blanch	42 - D. Blanch
Cr7 – Pryce-Jones	Cr 2 – Boorer

Note: To interpret the location referred to in Table 1 see the applicable figure in Appendix 5.

However, the obligation to acquire a property does not apply if the Applicant has a negotiated agreement with the owner/s of the relevant land that sets aside acquisition under the terms of this consent, and the Applicant has advised the Department in writing of the terms of this agreement.

#### ADDITIONAL MITIGATION UPON REQUEST

2. Upon receiving a written request from the owner of any residence on the land listed in Tables 1 and 2, the Applicant shall implement additional noise mitigation measures (such as double glazing, insulation, and/or air conditioning) at the residence in consultation with the owner. These measures must be reasonable and feasible and directed towards reducing the noise impacts of the development on the residence.

If within 3 months of receiving this request from the owner, the Applicant and the owner cannot agree on the measures to be implemented, or there is a dispute about the implementation of these measures, then either party may refer the matter to the Secretary for resolution.

Table 2: Land subject to additional noise mitigation upon request

Property ID	Property ID	
31(1) - Isaac	60 – Healy / Greenwood	
44 – Cross / Jane	36 – Wallace	
37 – Worth	29 – Ward	
15(3) – Falla		

Note: To interpret the locations referred to in Table 2 see the applicable figure in Appendix 5.

However, the obligation to implement noise mitigation measures does not apply if the Applicant has a negotiated agreement with the owner/s of the relevant residence or land that sets aside noise mitigation measures under the terms of this consent, and the Applicant has advised the Department in writing of the terms of this agreement.



#### NOISE

#### **Hours of Operation**

The Applicant shall comply with the operating hours in Table 3.

Table 3: Operating hours

Activity	Operating Hours
<ul> <li>Open cut mining operations in the Bowens Road North and Roseville West Extension pits</li> <li>Recovery and transport of CHPP rejects for re-processing</li> <li>Construction of the noise mitigation bunds on the western side of the Avon North, Roseville West Extension and Stratford East pits</li> </ul>	7 am to 6 pm, 7 days per week
<ul> <li>Open cut mining operations in the Avon North and Stratford East pits</li> <li>Coal processing, loading and dispatch of product coal trains</li> </ul>	24 hours a day, 7 days per
Maintenance activities	week

#### Noise Criteria

The Applicant shall ensure that the noise generated by the development does not exceed the criteria in 4. Table 4 at any residence on privately-owned land.

Table 4: Noise criteria dB(A)

Land	Day L <sub>Aeq(15 min)</sub>			ight Night (15 min) LA1 (1 min)	
40/51/Cr1 -	43	43	43	50	
L. Blanch					
Cr7 – Pryce-Jones	43	43	43	49	
42 – D. Blanch	42	42	42	50	
Cr 2 – Boorer	41	41	41	49	
31(1) - Isaac	40	40	40	48	
36 – Wallace	39	39	39	47	
44 – Cross / Jane					
60 – Healy / Greenwood	39	39	39	45	
37 – Worth	38	38	38	46	
29 – Ward	38	38	37	45	
23 – Bagnall	37	37	37	45	
31(2) - Isaac					
296 – Watson					
297 – Bosma					
298 – Yates	36	36	36	45	
15(3) – Falla	39	35	35	45	
15(2) – Falla	36	35	35	45	
Stratford Village	37	36	35	45	
All other privately- owned residences	35	35	35	45	

To interpret the locations referred to in Table 4 see the applicable figure(s) in Appendix 5. Stratford village is shown on the figure(s) in Appendix 5.

Page 7

SLR Ref No: 630.11771-R19-v1.0.docx August 2019

Noise generated by the development is to be measured in accordance with the relevant requirements of the *NSW Industrial Noise Policy*. Appendix 6 sets out the meteorological conditions under which these criteria apply and the requirements for evaluating compliance with these criteria.

However, these criteria do not apply if the Applicant has a negotiated agreement with the owner/s of the relevant residence or land to generate higher noise levels, and the Applicant has advised the Department in writing of the terms of this agreement.

- 1. The noise criteria in Table 4 in Schedule 3 are to apply to a receiver under all meteorological conditions except under:
  - (a) wind speeds greater than 3 m/s at 10 m above ground level; or
  - (b) temperature inversion conditions between 1.5°C and 3°C/100 m and wind speed greater than 2 m/s at 10 m above ground level; or
  - (c) temperature inversion conditions greater than 3°C/100 m.

## 2.2 EPL Noise Limits – SMC Operations

The noise limits specified in EPL 5161 are consistent with the noise criteria specified in SSD-4966.

# 2.3 Noise Limits at the Nominated Attended Noise Monitoring Locations

The site specific noise limits for the six nominated attended noise monitoring locations are summarised in **Table 1**.

**Table 1** Noise Limits for the Nominated Noise Monitoring Locations

Locality	Intrusiver	ness Criteria La	Night LA1(1minute) Criterion	
	Day	Evening	Night	Night
Atkins <sup>1</sup>	35	35	35	45
Clarke <sup>1,2</sup>	37	37	37	45
Hall	35	35	35	45
Lowrey	35	35	35	45
Pryce Jones <sup>3</sup>	43	43	43	49
Van der Drift	37	36	35	45

Note 1: Owned by Stratford Coal Pty Ltd

Note 2: Criteria adopted from Bagnall as a guide only and are not definitive at this location.

Note 3: Land subject to acquisition upon request.

#### 2.4 Rail Noise Goals

The NMP has adopted ARTC's EPL 3142 noise goals as criteria for the assessment of SMC rail transport noise. The noise objectives specified in ARTC's EPL 3142 apply at 1 m from the façade of affected residential properties and are provided in **Table 2**.



Table 2 ARTC EPL 3142 Noise Objectives

Descriptor	Rail Traffic Goal dBA
Daytime/Evening LAeq(15hour)	65
Night-time LAeq(9hour)	60
Maximum Pass-by L <sub>Amax</sub>	85

## 2.5 Assessment of Low-frequency Emissions

To address the low-frequency noise assessment issues raised in the 2014 Independent Environmental Audit, as outlined in the VIPAC letter (29N-15-0009-TNT-472681-0, dated 26 February 2015), the following analysis of the operator-attended monitoring data was proposed:

...a full  $L_{Ceq}$  minus  $L_{Aeq}$  spectrum low frequency analysis will be conducted on all noise compliance measurements where the mine noise contribution is deemed to be the dominant noise source. This will be conducted in accordance with the guidance set out in the INP in accordance with the requirements of Development Consent 23-98/99 Schedule 3 Condition 7(a) and Development Consent 39-02-01 Schedule 2 Condition 6.4C(a)(i).

The low-frequency analysis proposed above shall also serve to meet the *Compliance Monitoring* requirement of Section 5(d) of Appendix 6 *Noise Compliance Assessment* of the Stratford Extension Project Development Consent (SSD-4966, dated 29 May 2015), that states:

...the use of an appropriate modifying factor for low frequency noise to be applied during compliance testing at any individual residence if low frequency noise is present (in accordance with the INP) and before comparison with the specified noise levels in the consent.

Low frequency noise is assessed under the *NSW Noise Policy for Industry* (NPfI) methodology following its introduction in 2017, and replaces the INP methodology. A full L<sub>Ceq</sub> minus L<sub>Aeq</sub> and, if required, low frequency 1/3 octave analysis of SMC noise contributions was conducted at the following locations:

- Atkins Night
- Lowrey Evening

At all other locations weather conditions were either outside of the consented conditions, SMC was not audible and/or significantly below the relevant noise criteria and is therefore not addressed further. The results of the operator attended noise measurements presented in **Section 4**.



# 3 Operational Noise Monitoring Methodology

# 3.1 General Requirements

All acoustic instrumentation employed throughout the monitoring programme has been designed to comply with the requirements of AS IEC 61672.1 – 2004 *Electroacoustics—Sound level meters – Specifications*, AS IEC 61672.2-2004, AS IEC 61672.3-2004 and carried current NATA or manufacturer calibration certificates. Instrument calibration was checked before and after each measurement survey, with the variation in calibrated levels not exceeding ±0.5 dBA.

All operator-attended noise measurements were conducted using a one-third octave integrating Brüel & Kjær Type 2270 (s/n 2679354) together with a Svantek SV30A acoustical calibrator (s/n 24713).

# 3.2 Operator-attended Noise Monitoring Locations

Noise monitoring was conducted in accordance with the requirements of the NMP.

Operator-attended noise measurements were conducted during the day, evening and night-time period for a minimum of 15 minutes per period at each of the six nominated residential noise monitoring locations. The details of the operator-attended SMC operational noise monitoring locations are contained within **Table 3** and shown generally in **Figure 1**. During the operator-attended noise measurements, the character and relative contribution of ambient noise sources and SMC contributions were determined by observations on site.

**Table 3** SMC Operational Noise Monitoring Locations

Monitoring Location	Receiver Type	Resident / Owner	Monitoring Location - MGA Zone 56	
			Easting (m)	Northing (m)
Atkins	Residence	Atkins	401544	6447134
Clarke	Residence	Clarke	404406	6445783
Hall	Residence	Hall	398269	6443709
Lowrey	Residence	Lowrey	399193	6445879
Pryce Jones	Residence	Pryce Jones	400807	6441846
Van der Drift	Residence	Van der Drift	400171	6445775

The objective of the SMC operational operator-attended noise monitoring was to measure the maximum (LAmax) and the LAeq(15minute) noise level contributions at the nearest potentially affected receptors to determine the noise contribution of mining activities associated with SMC operations over a 15 minute measurement period. During the measurement, the operator also quantifies and characterises the overall levels of ambient noise in the area (i.e. LAmax, LA1, LA10, LA90, and LAeq) over the 15 minute measurement interval.

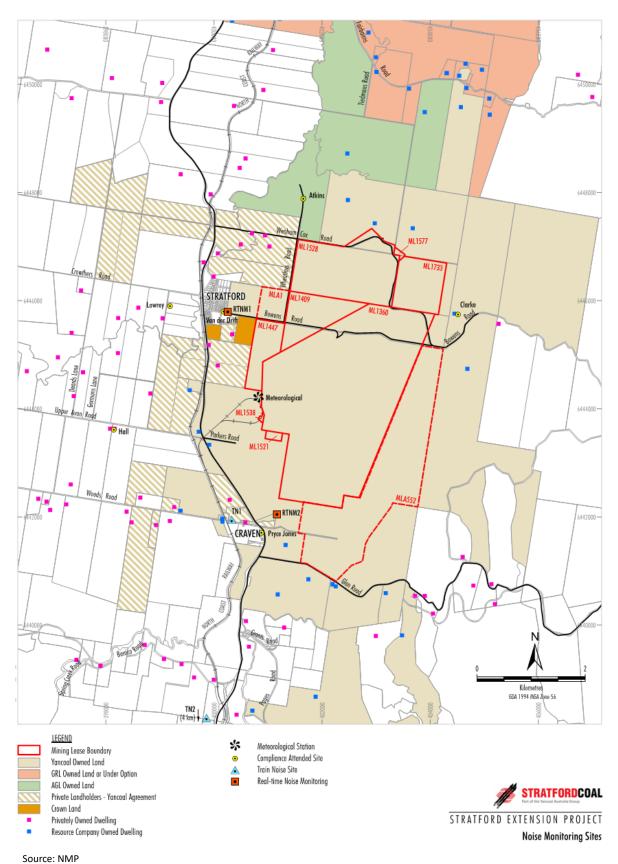
The details of the rail noise monitoring locations are contained within Table 4 and shown generally in Figure 1.

## **Table 4** Rail Noise Monitoring Locations

Monitoring Location	Receiver Type	Representative Receiver Locality	Monitoring Location - MGA Zone 56	
			Easting (m)	Northing (m)
TN1	Rail Noise Monitoring Location	Craven	400182	6441933
TN2	Rail Noise Monitoring Location	Wards River	399914	6434771



Figure 1 Stratford Mining Complex Attended Noise Monitoring Locations



#### SLR Ref No: 630.11771-R19-v1.0.docx August 2019

# 4 Results

# 4.1 Operator-attended Noise Monitoring - SMC Operational Activity

Operator-attended noise measurements were conducted during a day, evening and night period between Thursday 27 June 2019 and Friday 28 June 2019. Results of the operator-attended noise surveys at residential locations are provided in **Sections 4.1.1** to **4.1.6**.

A summary of the results for the attended noise monitoring are displayed graphically in **Appendix B** showing Lamax, Laeq, and Laeq(<1.25kHz) in **1**-second intervals throughout the monitoring survey.

Ambient noise levels presented include all noise sources such as transport (roads, rail and aircraft), fauna (insects, frogs, birds, and bats), farm animals (cows, bulls), the natural environment (wind, wind in trees), domestic noises, other industrial operations as well as SMC noise emissions.

Weather data during the monitoring period has been obtained from the weather station located on the SMC site.

The tables provide the following information:

- Date and start time, operator and equipment details.
- Monitoring location.
- Wind velocity (m/s) and temperature (°C) at the measurement location.
- Typical maximum (LAmax) and contributed LAeq(15minute) noise levels.



## 4.1.1 Operator-attended Noise Survey Results – 'Atkins'

Results of the operator-attended noise surveys at 'Atkins' are provided in **Table 5**. Monitoring location 'Atkins' represents residential receptors located to the north of the site.

Table 5 Operator-attended Noise Survey Results - 'Atkins'

Period	Date/Start Time/	Primar	y Noise I	Descripto	or dBA (1	.5 minute	(*)	Description of Noise Emissions and Typical
	Weather	LAmax	LA1	LA10	LA90	LAeq	LAeq (≤1.25kHz)	Maximum Noise Levels (dBA)
Day	28/6/19 10:01 22°C 2.5 m/s N	57	44	37	28	34	33	Site related noise events:  SMC: Audible  Engine noise 28-31  Haul trucks 30-36  LAeq(15minute) contribution 31 dBA  Other noise events: Aeroplane 51  Train 44  Birdsong 57  Livestock 30-38
Evening	27/6/19 20:33 9°C 0.3 m/s SSE	52	37	32	22	29	28	Site related noise events:  SMC: Audible  Haul trucks 25-41  Pit operations <20-25  LAeq(15minute) contribution  27 dBA  Other noise events:  Road traffic 28-32  Livestock 30-52
Night	27/6/19 22:26 9°C 0.2 m/s ESE 7/8 CC	53	42	38	25	34	34	Site related noise events:  SMC: Audible Pit operations and haul truck movements 25-44  LAeq(15minute) contribution 34 dBA  LCeq - LAeq >15 dB  LAmax contribution 44 dBA  Other noise events: Operator 53

SMC operations were audible during the day, evening and night-time surveys. SMC operations generated an Laeq(15minute) noise contribution of 31 dBA, 27 dBA and 34 dBA during the day, evening and night-time, respectively. During the night time period haul trucks generated Lamax noise levels of up to 44 dBA at the monitoring location.

It was noted during the night-time measurement that SMC noise contributions were dominant and that Lceq was more than 15 dB above the LAeq and therefore triggers a more detailed assessment of low frequency noise. **Table 6** details the 1/3 octave SMC contribution assessed against the NPfI low frequency threshold.



Table 6 Atkins Night - NPfI Low Frequency Analysis

Frequency (Hz)	10	12.5	16	20	25	31.5	40	50	63	80	100	125	160
LZeq(15minute) threshold Level dBZ	-	89	86	77	69	61	54	50	50	48	48	46	44
SMC LZeq(15minute) noise level	-	58	60	41	44	42	37	38	33	34	34	35	35
Exceedance	-	-	-	-	-	-	-	-	-	-	-	-	-

Based on the comparison in **Table 10**, SMC noise did not exceed the NPfI threshold level in the any 1/3 octave band. As such no positive adjustment to the measured noise level is to be applied.

#### 4.1.2 Operator-attended Noise Survey Results - 'Clarke'

Results of the operator-attended noise surveys at 'Clarke' are provided in **Table 7**. Monitoring location 'Clarke' represents residential receptors located to the east of the site, and is a SMC owned property. The monitoring results at Clarke are used to determine SMC contributions at the 'Bagnall' residence located further to the east.



Table 7 Operator-attended Noise Survey Results - 'Clarke'

Period	Date/Start Time/	Primar	y Noise I	Descripto	or dBA (1	.5 minute	e)	Description of Noise Emissions and Typical
	Weather	LAmax	LA1	LA10	LA90	LAeq	LAeq (≤1.25kHz)	Maximum Noise Levels (dBA)
Day	28/6/19 9:35 21°C 2 m/s N	58	51	47	38	44	42	Site related noise events:  SMC: Audible  Avon north operations 38-51  LAeq(15minute) contribution  43 dBA  Other noise events:  Birdsong 40-58
Evening	27/6/19 21:29 15°C 0.5 m/s WSW	66	48	45	30	40	39	Site related noise events:  SMC: Audible  Avon north operations 30-52  LAeq(15minute) contribution  40 dBA  Other noise events:  Livestock 54-66
Night	27/6/19 22:00 10°C 0.5 m/s SW 7 CC	60	50	47	38	44	44	Site related noise events:  SMC: Audible  Avon north operations -30-52  Loading clunk 55  LAeq(15minute) contribution  44 dBA  LAmax contribution 55 dBA  LA1(1minute) contribution  52 dBA  Other noise events:  Birdsong 55  Livestock 60

Mining operations in the Avon North open cut were the dominant noise source during the day, evening and night-time periods. SMC operations generated an LAeq(15minute) noise contribution of 43 dBA, 40 dBA and 44 dBA during the day, evening and night-time, respectively. During the night time period a 'clunk' generated a LAmax noise levels of 55 dBA at the monitoring location. Analysis of the night-time measurement indicated a SMC LA1(1minute) contribution of 52 dBA.

Taking into account the distance between the observed SMC operations and the nearest privately owned residence Bagnall, Laeq(15minute) noise levels of 36 dBA during the daytime, 33 dBA during the evening and 37 dBA during the night-time are predicted at the Bagnall location. La1(1minute) noise levels are predicted to be 45 dBA. This figure is considered conservative as it takes into account corrections for propagation distance only (i.e. no shielding due to topography or atmospheric absorption). As such, SMC operations are considered to be compliant at the Bagnall location.



## 4.1.3 Operator-attended Noise Survey Results - 'Hall'

Results of the operator-attended noise surveys at 'Hall' are provided in **Table 8.** Monitoring location 'Hall' represents residential receptors located to the southwest of the site.

Table 8 Operator-attended Noise Survey Results - 'Hall'

Period	Date/Start Time/	Primar	y Noise I	Descripto	or dBA (1	.5 minute	)	Description of Noise Emissions and Typical
	Weather	LAmax	LA1	LA10	LA90	LAeq	LAeq (≤1.25kHz)	Maximum Noise Levels (dBA)
Day	28/6/19 11:41 22°C 2.5 m/s N	75	62	41	31	50	49	Site related noise events:  SMC: Inaudible  Other noise events:  Road traffic 30-75  Birdsong 40-55
Evening	27/6/19 19:45 8°C Calm	50	49	46	27	40	40	Site related noise events:  SMC: Audible  Haul trucks 27-34  Site operations 28-32  LAeq(15minute) contribution 30 dBA  Other noise events: Train 50  Road traffic 28-39
Night	27/6/19 23:34 7°C Calm 0 CC	53	34	30	24	28	27	Site related noise events:  SMC: Audible  Site operations 24-33  Track slap 37  LAeq(15minute) contribution  27 dBA  LAmax contribution 37 dBA  Other noise events:  Exhaust cooling 53

SMC operations were inaudible during the day and audible during the evening and night-time operator attended noise surveys at this location. SMC operations generated an LAeq(15minute) noise contribution of 30 dBA during the evening and 27 dBA during the night-time. During the night time period an SMC dozer operating generated LAmax noise levels of 37 dBA at the monitoring location.



#### 4.1.4 Operator-attended Noise Survey Results - 'Lowrey'

Results of the operator-attended noise surveys at 'Lowrey' are provided in **Table 9**. Monitoring location 'Lowrey' represents residential receptors located to the west of the site and west of Bucketts Way.

Table 9 Attended Noise Survey Results - 'Lowrey'

Period	Date/Start Time/	Primar	y Noise I	Descripto	or dBA (1	.5 minute	)	Description of Noise Emissions and Typical		
	Weather	LAmax	LA1	LA10	LA90	LAeq	LAeq (≤1.25kHz)	Maximum Noise Levels (dBA)		
Day	28/6/19 8:45 13°C 1.0 m/s N	60	50	47	37	44	43	Site related noise events:  SMC: Audible  Track slap 38  Haul trucks 29-36  LAeq(15minute) contribution 32 dBA  Other noise events:  Road traffic 45-52  Birdsong 60  Resident 46		
Evening	27/6/19 20:59 10°C Calm 4.4°C/100m Lapse Rate	60	42	39	31	36	36	Site related noise events:  SMC: Audible  Haul trucks 30-36 Pit operations 27-34  LAeq(15minute) contribution  33 dBA  Other noise events:  Road traffic 30-49  Livestock 44-47  Operator 60		
Night	27/6/19 23:57 7°C 0.3 m/s SW 0 CC 7.4°C/100m Lapse Rate	42	38	34	28	32	31	Site related noise events:  SMC: Audible  Haul trucks 32-38  Pit operations 27-34  LAeq(15minute) contribution 31 dBA  LCeq - LAeq >15 dB  LAmax contribution 38 dBA  Other noise events:  Road traffic 42  Dog barking 38-42		

SMC operations were barely audible during all monitoring periods at this location. The SMC LAeq(15minute) noise contribution was estimated at 32 dBA during the day, 33 dBA during the evening and 31 dBA during the night-time with an LAmax up to 38 dBA.

It was noted during the night measurement that the SMC Lceq was more than 15 dB above the Laeq and therefore triggers a more detailed assessment of low frequency noise. **Table 10** details the 1/3 octave SMC contribution assessed against the NPfI low frequency threshold.



Table 10 Lowrey Night - NPfl Low Frequency Analysis

Frequency (Hz)	10	12.5	16	20	25	31.5	40	50	63	80	100	125	160
LZeq(15minute) threshold Level dBZ	92	89	86	77	69	61	54	50	50	48	48	46	44
SMC LZeq(15minute) noise level	-	60	64	41	43	37	36	36	35	36	35	34	30
Exceedance	-	-	-	-	-	-	-	-	-	-	-	-	-

Based on the comparison in **Table 10**, SMC noise did not exceed the NPfI threshold level in the any 1/3 octave band. As such no positive adjustment to the measured noise level is to be applied.

#### 4.1.5 Operator-attended Noise Survey Results - 'Pryce-Jones'

Results of the operator-attended noise surveys at 'Pryce Jones' are provided in **Table 11.** Monitoring location 'Pryce Jones' represents residential receptors located in Craven to the south of the site.

Table 11 Attended Noise Survey Results – 'Pryce Jones'

Period	Date/Start Time/	Primar	y Noise I	Descripto	or dBA (1	.5 minute	e)	Description of Noise Emissions and Typical	
	Weather	LAmax	LA1	LA10	LA90	LAeq	LAeq (≤1.25kHz)	Maximum Noise Levels (dBA)	
Day	28/6/19 12:30 22°C 3 m/s N	75	66	61	37	56	55	Site related noise events:  SMC: Inaudible  Other noise events:  Road traffic 50-75  Birdsong 40-49  Road construction 42-46	
Evening	27/6/19 19:15 8°C Calm	78	68	58	35	56	55	Site related noise events:  SMC: Audible  Haul trucks 34-39  Site operations 32-35  LAeq(15minute) contribution  36 dBA  Other noise events:  Road traffic 37-78	
Night	27/9/19 23:12 9°C 0.5 m/s N 0 CC	67	60	45	31	47	46	Site related noise events:  SMC: Audible  Site operations 31-35  LAeq(15minute) contribution 32 dBA  LAmax contribution 35 dBA  Other noise events:  Road traffic 66-67  Insects/frogs 20-23	

SMC operations were audible during the evening and night at this location. The evening survey generated an  $L_{Aeq(15minute)}$  contribution of 36 dBA during the evening and 32 dBA during the night-time. Engine noise during the night-time period generated an  $L_{Amax}$  of 35 dBA.



#### 4.1.6 Operator-attended Noise Survey Results – 'Van der Drift'

Results of the operator-attended noise surveys at 'Van der Drift' are provided in Table 12.

**Table 12** Attended Noise Survey Results – 'Van der Drift'

Period	Date/Start Time/	Primar	y Noise I	Descripto	or dBA (1	5 minute	)	Description of Noise Emissions and Typical
	Weather	LAmax	LA1	LA10	LA90	LAeq	LAeq (≤1.25kHz)	Maximum Noise Levels (dBA)
Day	28/6/19 10:23 18°C 2.0 m/s N	80	59	48	32	48	46	Site related noise events:  SMC: Inaudible  Other noise events:  Birdsong 34-40  Road construction 36-44  Road traffic 41-72  Birdsong 50-80
Evening	27/6/19 20:10 15°C 4 m/s WSW 7.6°C/100m Lapse Rate	45	42	39	30	36	36	Site related noise events:  SMC: Audible  Mining operations 33-43  LAeq(15minute) contribution  36 dBA  LCeq - LAeq >15 dB  Other noise events:  Road traffic 45  Insects <20
Night	27/6/19 22:49 15°C 1 m/s SSW 0 CC 4.8°C/100m Lapse Rate	46	34	32	25	29	28	Site related noise events:  SMC: Audible  Mining operations 25-34  LAeq(15minute) contribution 28 dBA  LAmax contribution 34 dBA  Other noise events:  Exhaust cooling 46  Insects/frogs 20-25

SMC operations were inaudible during the day and audible during the evening and night-time operator attended noise surveys at this location. SMC operations generated an LAeq(15minute) noise contribution of 36 dBA and 28 dBA during the evening and night-time, respectively. LAmax noise levels of 34 dBA were measured during the night-time survey.

It was noted during the evening measurement that the SMC Lceq was more than 15 dB above the LAeq and therefore triggers a more detailed assessment of low frequency noise. **Table 10** details the 1/3 octave SMC contribution assessed against the NPfI low frequency threshold.



Table 13 Van der Drift Evening - NPfl Low Frequency Analysis

Frequency (Hz)	10	12.5	16	20	25	31.5	40	50	63	80	100	125	160
LZeq(15minute) threshold Level dBZ	92	89	86	77	69	61	54	50	50	48	48	46	44
SMC LZeq(15minute) noise level	-	60	61	42	46	44	40	42	43	41	40	40	38
Exceedance	-	-	-	-	-	-	-	-	-	-	-	-	-

Based on the comparison in **Table 10**, SMC noise did not exceed the NPfI threshold level in the any 1/3 octave band. As such no positive adjustment to the measured noise level is to be applied.

# 4.2 RTNM Verification Noise Monitoring

Results of the operator-attended noise surveys at 'RTNM1' and 'RTNM2' are provided in Table 14.

**Table 14** Attended Noise Survey Results - Real Time Noise Monitoring Locations

Location and	Date/Start Time/	Primar	y Noise D	escripto	r dBA (15	5 minute)		Description of Noise Emissions and Typical	
Period	Weather	LAmax	LA1	LA10	LA90	LAeq	LAeq (≤1.25kHz)	Maximum Noise Levels (dBA)	
RTNM1 Day	28/6/2019 10:44 19°C 2.5 m/s N	61	50	45	32	41	38	Site related noise events:  SMC: Barely Audible  LAeq(15minute) contribution  <30 dBA  Other noise events:  Aeroplane 34-44  Birdsong 40-61	
RTNM2 Day	28/6/2019 12:09 22°C 3.5 m/s N	49	40	39	34	37	34	Site related noise events:  SMC: Inaudible  Other noise events:  Wind in trees 35-39  Birdsong 37-49  Road construction 35	

# **5** Performance Assessment

## **5.1** Operations

Results of the operator-attended noise measurements compared with the relevant noise criteria contained in the SMC Development Consent are given in **Table 15**.



**Table 15 Performance Assessment – Operations** 

	Estimate LAeq(15mi	d SMC Inute) Noise	e Level	Noise Cri dBA	iteria LAeq(	15minute)	Compliance			
	Day	Eve	Night	Day	Eve	Night	Day	Eve	Night	
Atkins <sup>5</sup>	31	27	34	35	35	35	Yes	Yes	Yes	
Clarke <sup>2</sup>	43	40	44	37	37	37	N/A <sup>4</sup>	N/A <sup>4</sup>	N/A <sup>4</sup>	
Bagnall <sup>3</sup>	36	33	37	37	37	37	Yes	Yes	Yes	
Hall	I/A	30	27	35	35	35	Yes	Yes	Yes	
Lowrey	32	33	31	35	35	35	Yes	Yes	Yes	
Pryce Jones	I/A	36	32	43	43	43	Yes	Yes	Yes	
Van der Drift	I/A	36	28	37	36	35	Yes	Yes	Yes	

Note 1: I/A = Inaudible.

Note 2: Owned by Stratford Coal Pty Ltd. Criteria adopted from Bagnall.

Note 3: Calculated result from monitoring location Clarke.

Note 4: Criteria adopted as a guide only.

Note 5: Owned by Stratford Coal Pty Ltd

Results presented in **Table 15** indicate that SMC operations during the operator-attended noise monitoring at all privately owned locations were compliant with the relevant Development Consent conditions.

# **5.2** Sleep Disturbance

Results of the night period sleep disturbance measurements compared with the relevant noise criteria contained in the Development Consent are given in **Table 16.** 

Table 16 Performance Assessment – Sleep Disturbance

Location	SMC LA1(1minute) Contribution	Noise Criteria LA1(1minute)	Compliance
Atkins <sup>5</sup>	44	45	Yes
Clarke <sup>2</sup>	52	45	N/A <sup>4</sup>
Bagnall <sup>3</sup>	45	45	Yes
Hall	37	45	Yes
Lowrey	38	45	Yes
Pryce Jones	35	49	Yes
Van der Drift	34	45	Yes

Note 1: I/A = Inaudible.

Note 2: Owned by Stratford Coal Pty Ltd. Criteria adopted from Bagnall.

Note 3: Calculated result from monitoring location Clarke.

Note 4: Criteria adopted as a guide only.

Note 5: Owned by Stratford Coal Pty Ltd

SLR Ref No: 630.11771-R19-v1.0.docx August 2019

**Table 16** indicate that SMC operations during the night-time operator-attended noise monitoring at all privately owned locations were compliant with the relevant Development Consent conditions. Noise levels at Clarke were above the adopted noise criteria, however the Clarke property is owned by Stratford Coal Pty Ltd.

## 6 Conclusion

SLR was engaged by Stratford Coal Pty Limited to conduct monthly noise monitoring for the Stratford Mining Complex (SMC) operations guided by the requirements of the *Stratford Mining Complex Noise Management Plan* (NMP), Document No. NMP-R03-A, dated 17 June 2019.

Operator-attended noise monitoring was conducted at six residential receiver locations between Thursday 27 June 2019 and Friday 28 June 2019 in order to determine the noise performance of the SMC operations against the Development Consent conditions.

Based on the measured SMC noise contribution, compliance with the relevant operational noise criteria was achieved at all noise monitoring locations during the day, evening and night monitoring periods, with the exception of Clarke. Noise levels at Clarke were above the adopted noise criteria, however the Clarke property is owned by Stratford Coal Pty Ltd.

Based on the measured SMC noise contribution, compliance with the relevant sleep disturbance noise criteria was achieved at all noise monitoring locations during the night-time noise monitoring period, with the exception of Clarke. Noise levels at Clarke were above the adopted noise criteria, however the Clarke property is owned by Stratford Coal Pty Ltd.

•



# **APPENDIX A**

Acoustic Terminology



# The following is a brief description of the acoustic terminology.

Acoustic Terminology	Description
'A' Weighted	Frequency filter applied to measured noise levels to represent how humans hear sounds.
dBA	'A' Weighted overall sound pressure level.
L90 , L10, L1	A statistical measurement giving the sound pressure level which is exceeded for the given percentile of an observation period, i.e., L90 is the level which is exceeded for 90 percent of an observation period. L90 is commonly referred to as the background sound level.
LAmax	Highest value of the A-weighted sound pressure level with a specified time weighting that occurs during a given event.



# **APPENDIX B**

**Operator Attended Noise Survey Charts** 



Figure B1 – Day Period – 'Atkins' Operator Attended Noise Survey Results

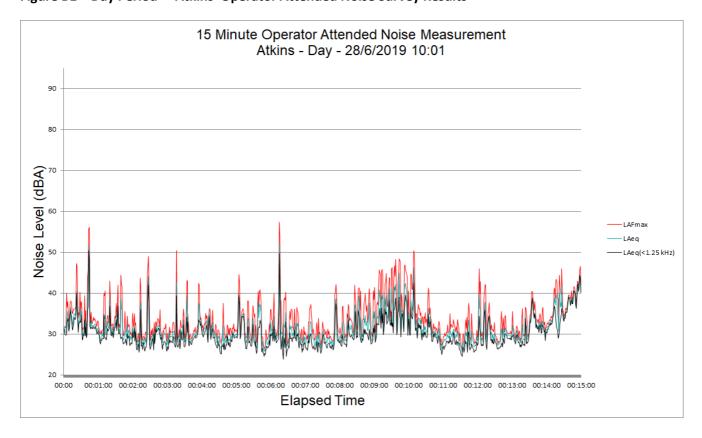


Figure B2 – Evening Period – 'Atkins' Operator Attended Noise Survey Results

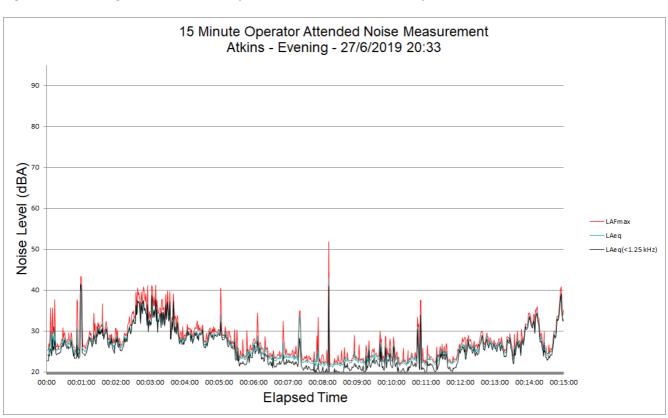


Figure B3 – Night Period – 'Atkins' Operator Attended Noise Survey Results

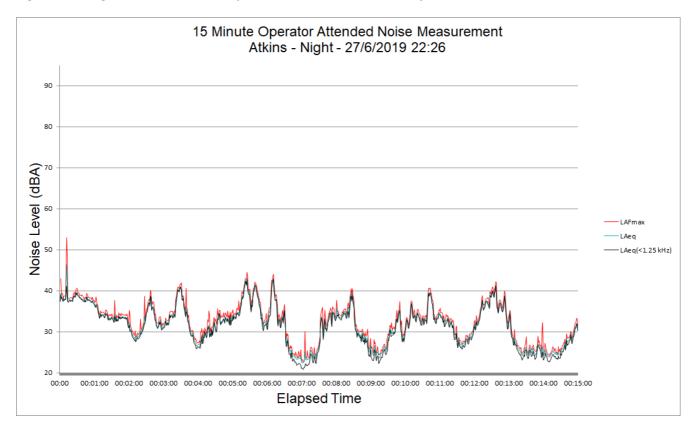


Figure B4 - Day Period - 'Clarke' Operator Attended Noise Survey Results

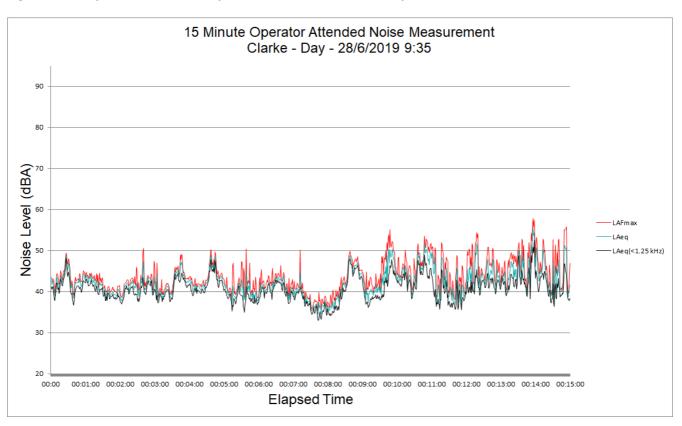


Figure B5 – Evening Period – 'Clarke' Operator Attended Noise Survey Results

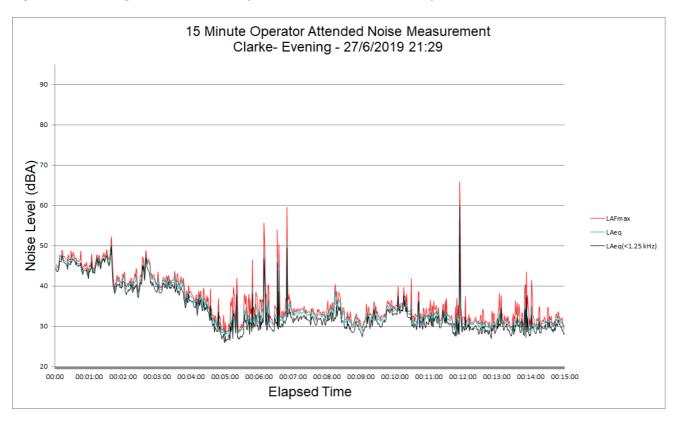


Figure B6 - Night Period - 'Clarke' Operator Attended Noise Survey Results

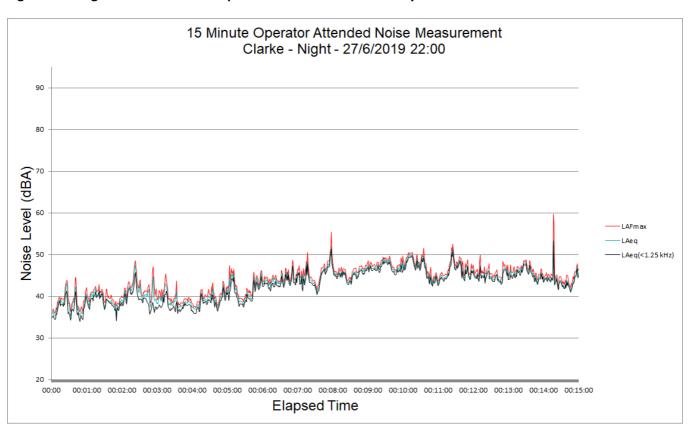


Figure B7 - Day Period - 'Hall' Operator Attended Noise Survey Results

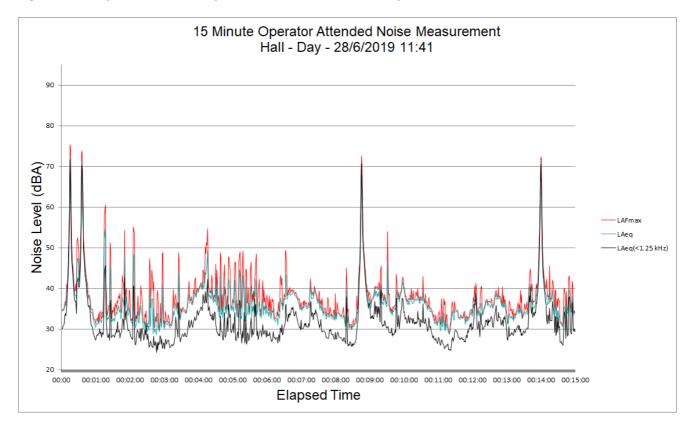


Figure B8 – Evening Period – 'Hall' Operator Attended Noise Survey Results

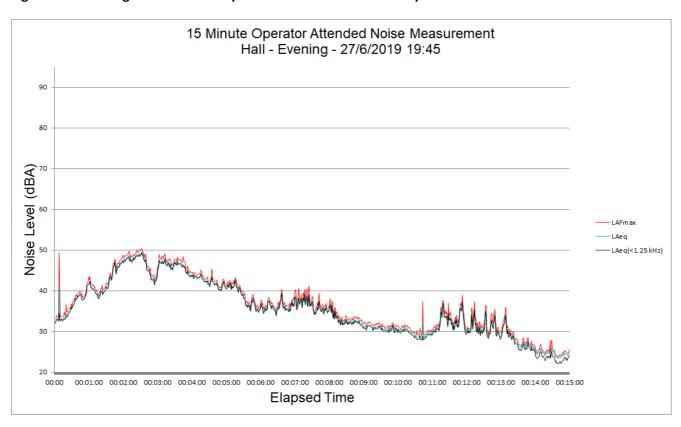


Figure B9 – Night Period – 'Hall' Operator Attended Noise Survey Results

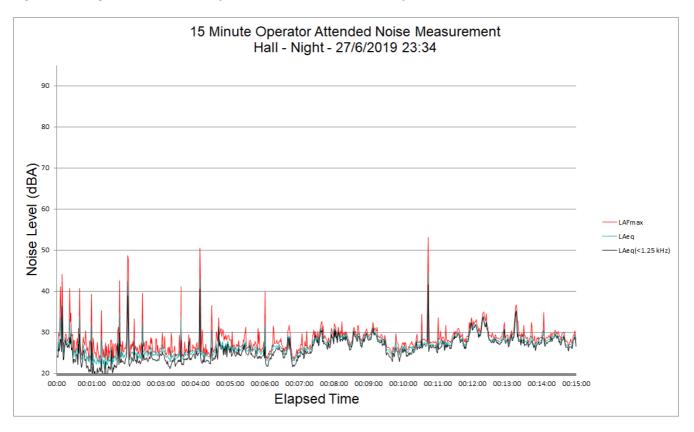


Figure B10 - Day Period - 'Lowrey' Operator Attended Noise Survey Results

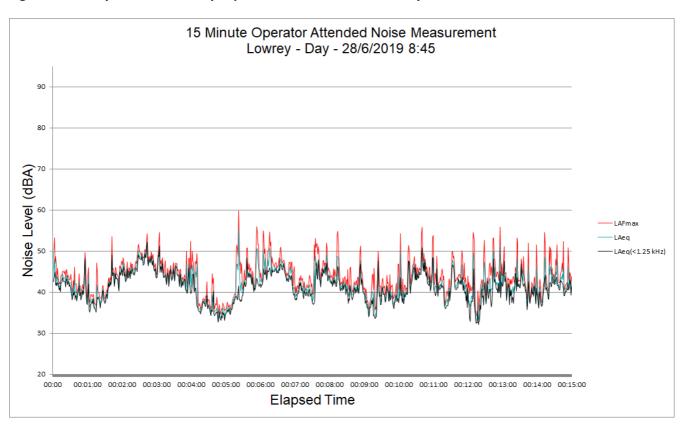


Figure B11 – Evening Period – 'Lowrey' Operator Attended Noise Survey Results

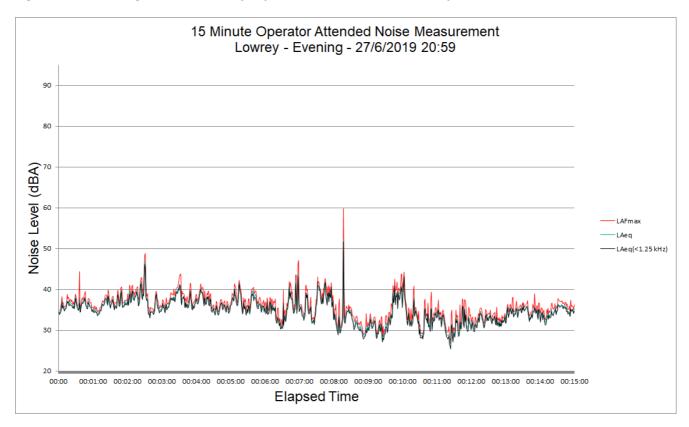


Figure B12 - Night Period - 'Lowrey' Operator Attended Noise Survey Results

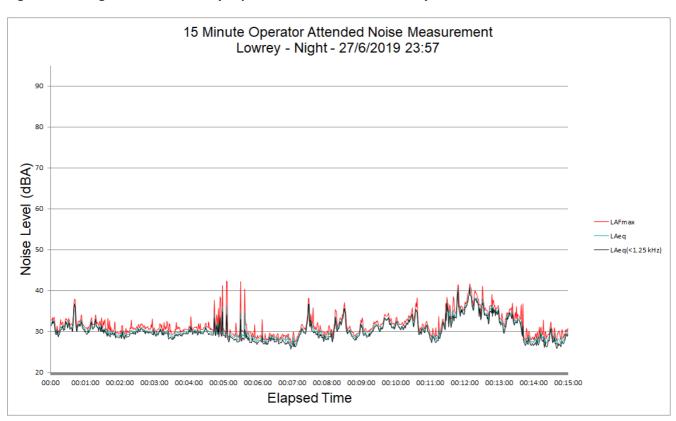


Figure B13 - Day Period - 'Pryce Jones' Operator Attended Noise Survey Results

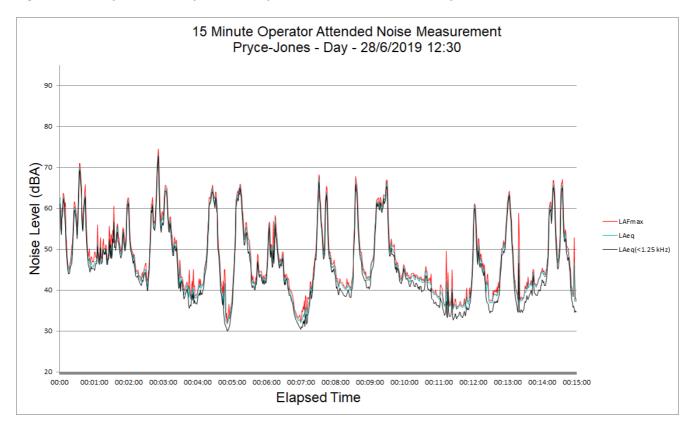


Figure B14 – Evening Period – 'Pryce Jones' Operator Attended Noise Survey Results

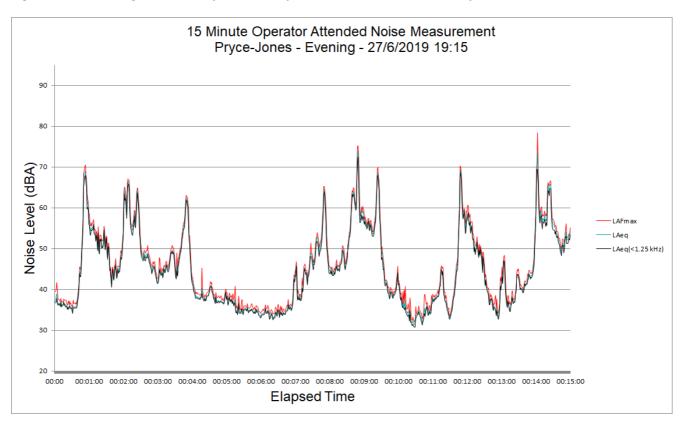


Figure B15 - Night Period - 'Pryce Jones' Operator Attended Noise Survey Results

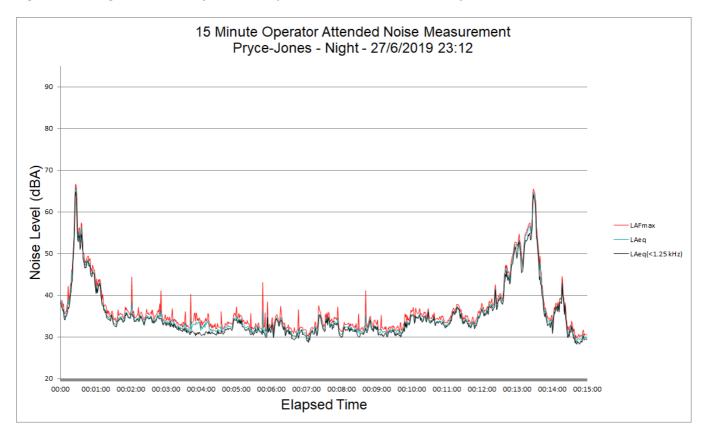


Figure B16 – Day Period – 'Van der Drift' Operator Attended Noise Survey Results

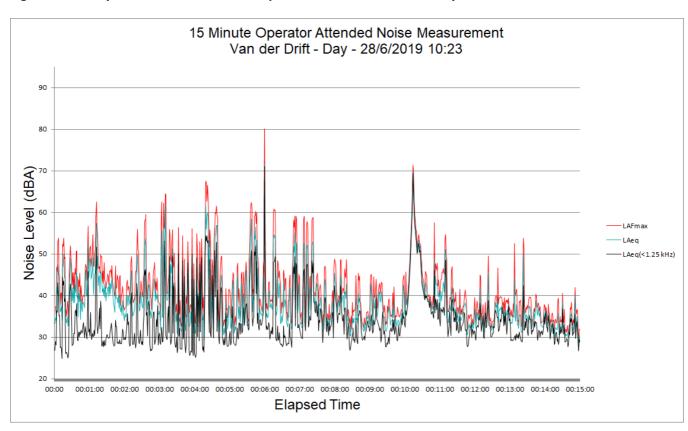


Figure B17 – Evening Period – 'Van der Drift' Operator Attended Noise Survey Results

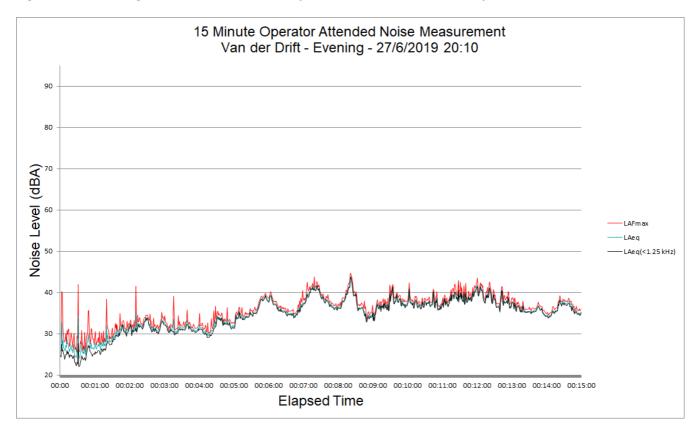


Figure B18 – Night Period – 'Van der Drift' Operator Attended Noise Survey Results

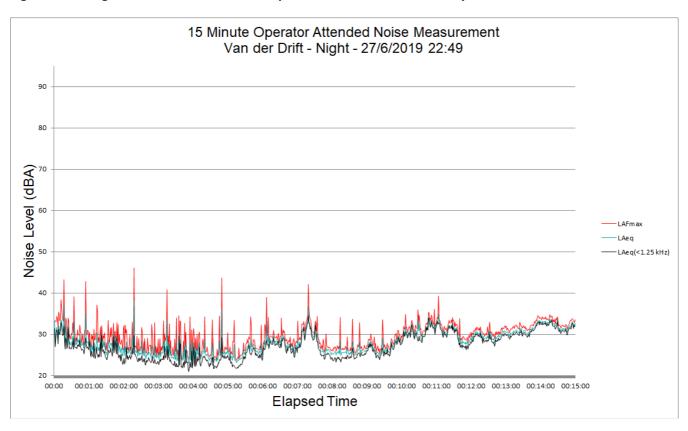


Figure B19 - Day Period - RTNM1 Operator Attended Noise Survey Results

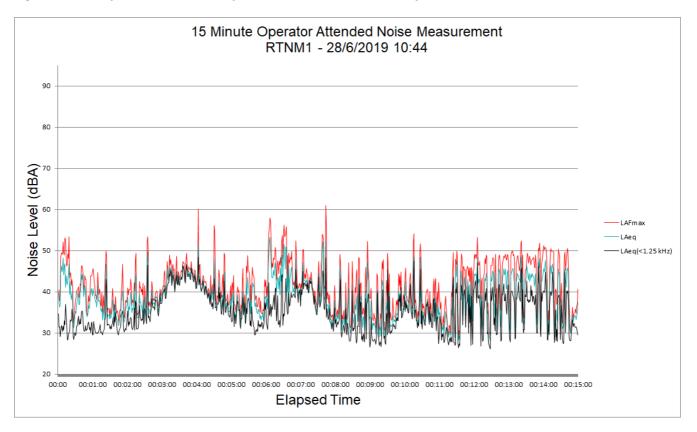
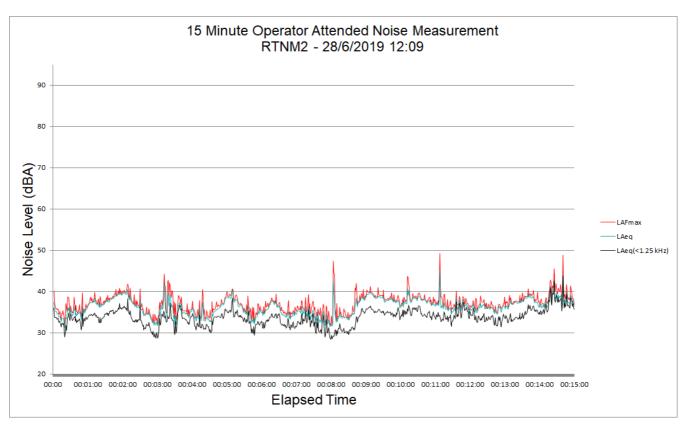


Figure B20 – Day Period – RTNM2 Operator Attended Noise Survey Results



#### **ASIA PACIFIC OFFICES**

#### **BRISBANE**

Level 2, 15 Astor Terrace Spring Hill QLD 4000 Australia

T: +61 7 3858 4800 F: +61 7 3858 4801

#### **MACKAY**

21 River Street Mackay QLD 4740

Australia T: +61 7 3181 3300

#### **SYDNEY**

2 Lincoln Street Lane Cove NSW 2066 Australia

T: +61 2 9427 8100 F: +61 2 9427 8200

#### **AUCKLAND**

68 Beach Road Auckland 1010 New Zealand

T: +64 27 441 7849

#### **CANBERRA**

GPO 410 Canberra ACT 2600

Australia

T: +61 2 6287 0800 F: +61 2 9427 8200

#### **MELBOURNE**

Suite 2, 2 Domville Avenue Hawthorn VIC 3122

Australia

T: +61 3 9249 9400 F: +61 3 9249 9499

#### **TOWNSVILLE**

Level 1, 514 Sturt Street Townsville QLD 4810

Australia

T: +61 7 4722 8000 F: +61 7 4722 8001

#### **NELSON**

6/A Cambridge Street Richmond, Nelson 7020

New Zealand T: +64 274 898 628

#### **DARWIN**

5 Foelsche Street Darwin NT 0800 Australia

T: +61 8 8998 0100 F: +61 2 9427 8200

#### **NEWCASTLE**

10 Kings Road New Lambton NSW 2305 Australia

T: +61 2 4037 3200 F: +61 2 4037 3201

#### **GOLD COAST**

Ground Floor, 194 Varsity Parade Varsity Lakes QLD 4227

Australia

M: +61 438 763 516

#### **PERTH**

Ground Floor, 503 Murray Street

Perth WA 6000 Australia

T: +61 8 9422 5900 F: +61 8 9422 5901

